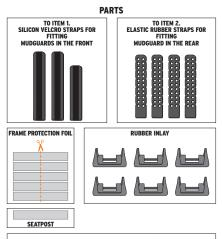
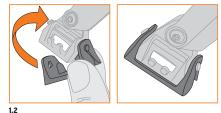
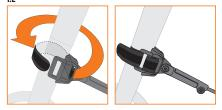
MOUNTING INSTRUCTION VELOFLEXX -> 11665 + 11666 + 11667

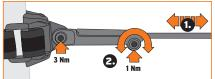




1. FENDER-ASSEMBLING FRONT 1.1 PREPERATION: MOUNTING RUBBER INLAY





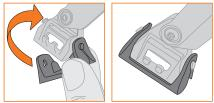


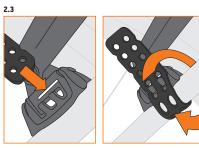


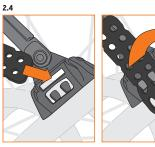
2. FENDER-ASSEMBLING REAR



2.1 PREPERATION: MOUNTING RUBBER INLAY



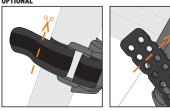




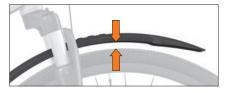
3. CUT STAYS

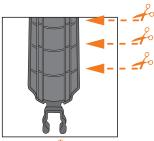


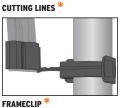




ATTENTION! KEEP THE MINIMUM DISTANCE OF 15 MM BETWEEN FENDER AND TYRE.







*ONLY SUITABLE FOR VELO 65 SERIES

